## Solidaridad

## Wet Processing Guidebook

Important: Please view this PDF file in Adobe Acrobat PDF Reader DC (Free download here)



## Wet Processing Guidebook

 $\rightarrow$ 

 $\leftarrow$ 

1. Introduction to Wet Processing 2. Environment (Introductions) **3. Chemical Management** 

**5. Baseline Assessment** 

6. Key Industry Initiatives, Tools, Certificates and Guidelines

7. Implementation Support Contacts







#### 4. Health and Safety

8. Resources and References



## **Introduction to Guidebook**

#### Background

One of the nine themes of the Dutch Agreement for Sustainable Garments and Textiles is water pollution and use of chemicals, water and energy.

#### Challenges

- The availability of sufficient clean water is regarded as one of the major problems to be faced in the near future.
- The large quantities of chemicals used in the dyeing, printing and washing processes to give textiles and garments the appearance and "handfeel" that consumers want, are major sources of water pollution in many production countries.
- The industry often uses large amounts of energy in the above processes.
- While there are local legislations, these regulations are regularly circumvented and not enforced.

#### Consequences

- Environmental pollution in textile clusters have a major adverse impact on the local population, agriculture and other "water users".
- Uncontrolled use of chemicals in the production or supply chain can result in undesired residues in the end product, such as those regulated in REACH.

### How will this guide help?

There are many areas where environmental impacts can be addressed throughout a garment's value chain; from growing or producing fibres, spinning and weaving processes, wet processes such as dyeing and washing, cut and trim, all the way to how the consumer takes care of the garment.

When it comes to making a difference towards water pollution, use of chemicals, water and energy impacts as a brand/retailer, the biggest influences lie in two areas;

- The type of materials used (e.g. organic vs. conventional cotton, or recycled polyester vs. virgin polyester)
- How the materials are processed during wet processing (e.g. how much water is used and types of chemicals used)

### This guide focuses on wet processing aspects only

The guide will provide insights to;

- What is wet processing
- How chemicals should be managed at a wet processing facility
- Health and safety expectations at a wet processing facility

#### **Basic assessment**

This guide will also provide a way to make a basic assessment at a wet processing facility, and make a judgment on how well equipped the facility is in terms of handling wet processes in the most sustainable way.

### **References and Contacts**

- quide
- know about listed in this guide
- also listed in this quide.



• What are the different environmental impacts caused by wet processing

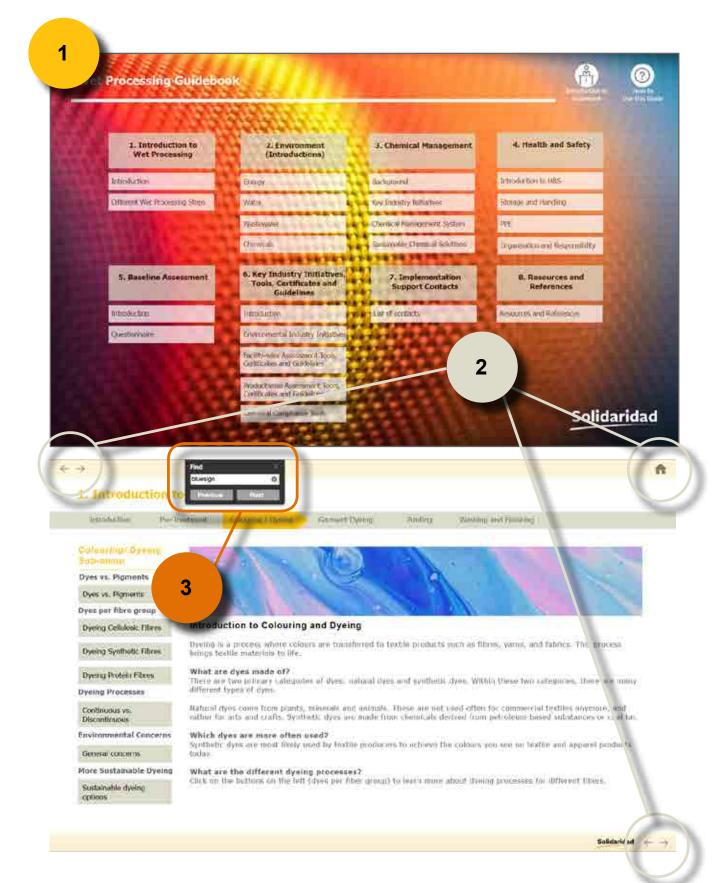
• Tools: There are many tools available (both paid or free to public) listed in this

• Initiatives: There are also many industry initiatives available that are good to

• **Implementation partners:** Since this is a beginners guide to wet processes, technical or implementation help might be needed to provide sufficient help/ support to your wet processing vendors. A list of implementation partners are



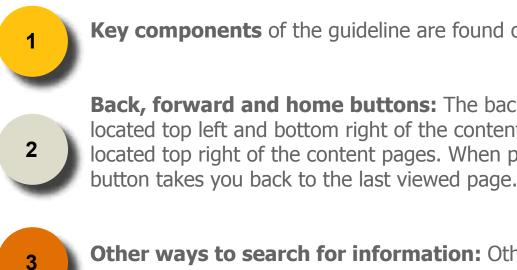
## How to use this guidebook



#### **Viewing the PDF:**

This is an interactive document. For all interactive functions to work, please download and use Adobe Acrobat Reader.

#### **Navigation:**



**Other ways to search for information:** Other than using the main menu, you may utilize the search function in the PDF viewer and type in key words to find information e.g. 'bluesign'.

#### **TIPS:**

- All tips are highlighted in blue.
- external website.
- and/visuals about the link.
- chapter within this guidebook. To go back, simply click on the 5 button at the top or bottom of your screen.
- **Media links:** A link with this icon '**D**', is a hyperlink to a website with a video.



**Key components** of the guideline are found on the home page.

Back, forward and home buttons: The back and forward buttons are located top left and bottom right of the content pages. The home button is located top right of the content pages. When pages are jumped, the back

• Web links: A link without an icon such as 'Learn more here', it is a hyperlink to an

• **Info Pop-ups:** A link with this icon '*(\*)*, is a pop up that contains more information

• Jump chapters: A link with this icon 'A' will allow you to jump to a related

<b>1. Introduction to Wet Processing</b>			
Introduction Pre-Treatment Colouring / Dyeing	Garment Dyeing	Printing	Washing ar
<section-header><section-header><section-header><text><text><text><section-header><text></text></section-header></text></text></text></section-header></section-header></section-header>	Environmental co Fibre production Spinning, Weaving Wet Processes Cut, Make, Trim Transportation Retail Consumer Care		5

 $\leftarrow \rightarrow$ 



#### and Finishing

### e value chain

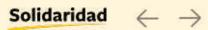


Severity of water, chemicals and wastewater impacts depend on fibre type.





Emissions depend on whether consumers line dry or use machine dryers at home.





#### **Pre-Treatment**

 $\leftarrow \rightarrow$ 

Pre-treatment processes are carried out to prepare the textile materials for dyeing and other subsequent processing.

Main goal is to create uniform textile properties like water uptake and a uniform colour.

#### **Pre-treatment processes include (not limited to):**

- Sizing (
   <u>definition</u>) (
   <u>video</u>)
- De-sizing ( definition )
- Scouring ( definition )
- Bleaching ( definition )
- Mercerising (
   <u>definition</u>)

#### Hazardous chemicals concerns during pre-treatment:

- AP/ APEO can be found in pre-treatment processes ( <u>learn more here</u>)
- PCPs can be used as a preservative in starch size ( Iearn more here)

#### More sustainable pre-treatment options



#### Washing and Finishing

 $\leftarrow \rightarrow$ 

Dyeing Cellulosic Fibres

Dyeing Synthetic Fibres

**Dyeing Protein Fibres** 

**Environmental Concerns** 

**More Sustainable Dyeing** 

**Dyeing Processes** 

Continuous vs.

Discontinuous

General concerns

Sustainable dyeing

options

Introduction	Pre-Treatment	Colouring / Dyeing	Garment Dyeing	Printing	Washing an
Colouring/ Dyei Sub-menu	ng			BA .	
Dyes vs. Pigments				9	
Dyes vs. Pigments		Same 1			
Dyes per fibre grou	ıp	See 1	0	1000	11

#### Introduction to Colouring and Dyeing

Dyeing is a process where colours are transferred to textile products such as fibres, yarns, and fabrics. This process brings textile materials to life.

#### What are dyes made of?

There are two primary categories of dyes; natural dyes and synthetic dyes. Within these two categories, there are many different types of dyes.

Natural dyes come from plants, minerals and animals. These are not used often for commercial textiles anymore, and rather for arts and crafts. Synthetic dyes are made from chemicals derived from petroleum-based substances or coal tar.

#### Which dyes are more often used?

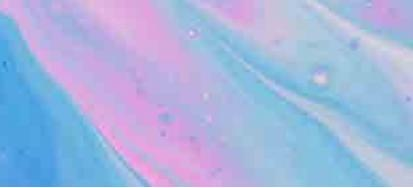
Synthetic dyes are most likely used by textile producers to achieve the colours you see on textile and apparel products today.

#### What are the different dyeing processes?

Click on the buttons on the left (dyes per fiber group) to learn more about dyeing processes for different fibers.



#### and Finishing



Introduction	Pre-Treatment	Colouring / Dyeing	Garment Dyeing	Printing	Washing
--------------	---------------	--------------------	----------------	----------	---------

#### Colouring/ Dyeing Sub-menu

**Dyes vs. Pigments** 

 $\leftarrow \rightarrow$ 

Dyes vs. Pigments

**Dyes per fibre group** 

**Dyeing Cellulosic Fibres** 

Dyeing Synthetic Fibres

**Dyeing Protein Fibres** 

**Dyeing Processes** 

Continuous vs. Discontinuous

**Environmental Concerns** 

General concerns

More Sustainable Dyeing

Sustainable dyeing options

#### **Dyes vs. Pigments**


The primary purpose of applying dyes and pigments are to add colour to materials. Typically, dyes are soluble in mediums like water, whereas pigments must be converted into coarser powder after which it is mixed with dispersing agents before application.

Dyes	Pigmer
Generally used for dyeing	Generally used for printing
Colour fastness generally average to excellent	Colour fastness is average to go
Its application method is comparatively more easy	Need binder for application
Dyes are typically more expensive than pigments	Pigments are generally less exp
Dyes have attraction to fibres	Pigments have no attraction to f
Applies selectively on textile materials	All fibres can be coloured with p



#### and Finishing





**Pre-Treatment** 

Colouring / Dyeing

Garment Dyeing

### **Colouring/ Dyeing** Sub-menu

**Dyes vs. Pigments** 

Dyes vs. Pigments

Dyes per fibre group

**Dyeing Cellulosic Fibres** 

Dyeing Synthetic Fibres

**Dyeing Protein Fibres** 

**Dyeing Processes** 

Continuous vs. Discontinuous

**Environmental Concerns** 

General concerns

More Sustainable Dyeing

Sustainable dyeing options

### **Dyeing Cellulosic Fibers:**

Cellulosic fibers are fibers made with ethers or esters of cellulose, which can be obtained from the bark, wood, or leaves of plants, or from plant-based materials.

There are two types of cellulosic fibers; natural and synthetic.

**Examples of natural cellulosic fibers:** Cotton and Linen, typically minimally processed.

**Examples of synthetic cellulosic fibers:** Viscose (Tencel is a branded example of Viscose), model and lyocell. These are often called MMCFs (Man-made cellulosic fibers). They are made by taking natural materials such as wood bark from trees e.g. Beech, Pine, Eucalyptus and using chemical processes to transform wood chips into cotton like silky fibres.

#### Methods for dyeing cellulosic fibers include the use of:

- Reactive Dyes ( definition )
- Direct Dyes (
   <u>definition</u>)
- VAT dyes (
   <u>definition</u>)
- Indigo Dyes (
   <u>definition</u>)
- Sulphur dyes (
   definition)






#### Washing and Finishing





Image source: Tencel



Introd	luction
1	accioni

 $\leftarrow \rightarrow$ 

Pre-Treatment

Colouring / Dyeing

Garment Dyeing

Printing

#### Colouring/ Dyeing Sub-menu

**Dyes vs. Pigments** 

Dyes vs. Pigments

**Dyes per fibre group** 

Dyeing Cellulosic Fibres

#### **Dyeing Synthetic Fibres**

Dyeing Protein Fibres

**Dyeing Processes** 

Continuous vs. Discontinuous

**Environmental Concerns** 

General concerns

**More Sustainable Dyeing** 

Sustainable dyeing options

#### **Dyeing Synthetic Fibres**

Synthetic fibers are made of synthetic materials, usually formed through chemical processes. The fibers are generally extracted during the chemical process using a spinneret, which is a device that takes polymers to form fibers. The textile industry began creating synthetic fibers as cheaper and more easily mass-produced alternatives to natural fibers.

#### **Examples of Synthetic Fibers**

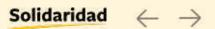
Most synthetic fibers are petroleum derived, e.g. polyester, nylon and acrylic.

#### **Dyeing Synthetic Fibers**

Methods for dyeing cellulosic fibers include the use of: Basic dyes ( definition ) Disperse dyes ( definition ) Acid dyes ( definition )









Sustainable dyeing options

#### Washing and Finishing



Introduction	

 $\leftarrow \rightarrow$ 

Pre-Treatment

Colouring / Dyeing

Garment Dyeing

#### **Colouring/ Dyeing** Sub-menu

**Dyes vs. Pigments** 

Dyes vs. Pigments

**Dyes per fibre group** 

Dyeing Cellulosic Fibres

Dyeing Synthetic Fibres

**Dyeing Protein Fibres** 

**Dyeing Processes** 

Continuous vs. Discontinuous

**Environmental Concerns** 

General concerns

More Sustainable Dyeing

Sustainable dyeing options

### Continuous vs. Discontinuous

Protein fibers include any materials that come from animals.

Discontinuous	Continuous
Scoured in rope form	Scoured in open width form
Suitable for smaller order	Suitable for larger orders
Uneconomical for large orders	Economical for large orders
Examples of machinery include open and closed jigger for natural materials, jet dyeing machine, and beam package for yarn dye.	Cold Pad Batch dyeing is a sustainable continuous dyeing method where high fixation rate can be achieved with no thermal energy needed. VAT dyeing is also continuous.
Uses salt for colour fixation	No need to use salt (for colour fixation), and uses time instead
Colour correctness can be checked during process	Colour correctness cannot be checked during process



Continuous example: Cold pad batch dyeing Image source: Erbatech



Discontinuous: Jigger machine Image source: Turan Özmen



Discontinuous: Jet dyeing Image source: Machinio

#### Washing and Finishing





**Pre-Treatment** 

Colouring / Dyeing

Garment Dyeing

Printing

## **Colouring/ Dyeing** Sub-menu **Dyes vs. Pigments** processes. Dyes vs. Pigments Dyes per fibre group Dyeing Cellulosic Fibres Dyeing Synthetic Fibres **Dyeing Protein Fibres Dyeing Processes** Continuous vs. Discontinuous **Environmental Concerns** General concerns **More Sustainable Dyeing** reference) Sustainable dyeing options

#### **General Environmental Concerns**

Vast amounts of water and energy is used during coloring and dyeing

There are many ways where water and energy use can be reduced such as selection of dyeing methods such as Cold Pad Batch (covered previously where thermal energy is not required and using advanced chemistry (see sustainable dyeing options).

The key concern still lies upon the use of chemistry, and the effluent that becomes discharged. Hazardous chemicals should be avoided or restricted (information on the right).

#### Hazardous chemicals concerns:

The following are examples of restricted/ banned substance groups can be found during coloring and dyeing processes.

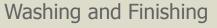
- Alkyl phenols (AP) and Alkylphenol ethoxylates (APEO)
- Banned Azo Dyes
- Chlorobenzenes
- Chlorinated Solvents
- Heavy Metals
- Formaldehyde
- Allergic and carcinogenic disperse dyes (web link to AFIRM group

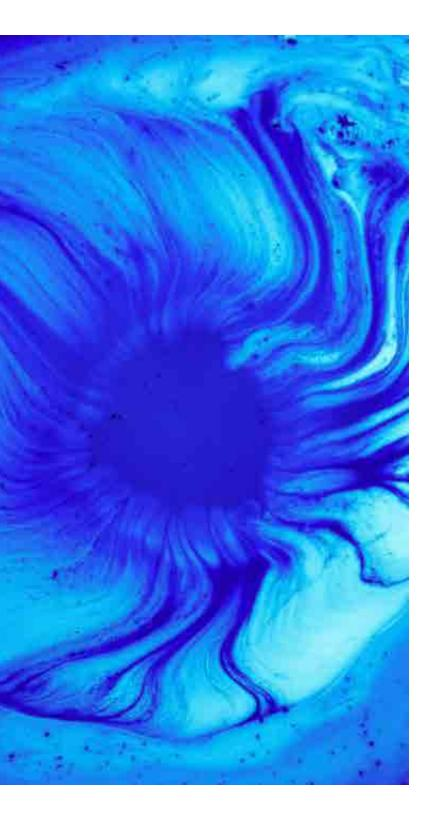
Click Here to learn more about the restricted/ banned substance groups above.

 $\leftarrow \rightarrow$ 











Introd	uction
Innon	uction

 $\leftarrow \rightarrow$ 

Pre-Treatment

Colouring / Dyeing

Garment Dyeing

Printing

#### **Colouring/ Dyeing** Sub-menu

**Dyes vs. Pigments** 

Dyes vs. Pigments

Dyes per fibre group

Dyeing Cellulosic Fibres

Dyeing Synthetic Fibres

**Dyeing Protein Fibres** 

**Dyeing Processes** 

Continuous vs. Discontinuous

**Environmental Concerns** 

General concerns

**More Sustainable Dyeing** 

Sustainable dyeing options

#### More sustainable dyeing options

With continuous innovation and development by chemical manufacturers, there are many more sustainable dyeing options available in the market today. These products are designed to help wet processing mills become more resource efficient by reducing the need to use as much energy, water, as well as chemical products themselves to produce the same or better outcome compared to conventional dyes.

#### **Restriction on hazardous chemicals**

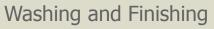
In addition, chemical manufacturers who offer more sustainable products typically meet rigorous international standards and certifications against restricted or banned substances and such as bluesign, GOTS and ZDHC MRSL.

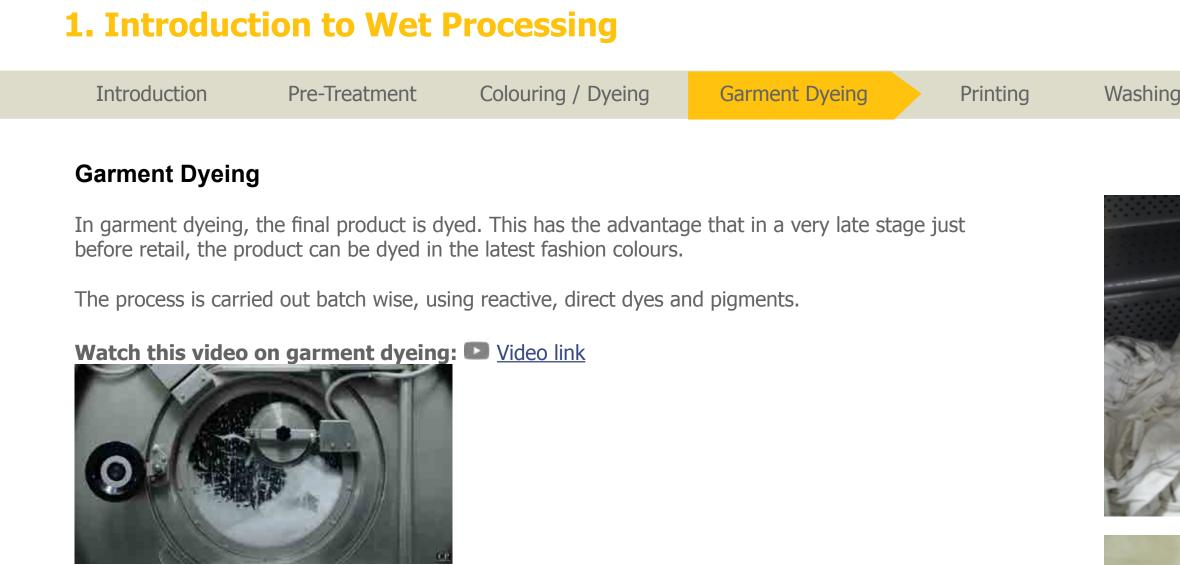
#### **Examples**

Examples of dyeing products that reduces the use of natural resources include:

- Avitera by Huntsman (
   <u>learn more here</u>) (
   <u>weblink</u>)
- Cadira by Dystar (
   <u>learn more here</u>) (weblink)
- CHT BeSo (weblink)







Source: C.P. Company Garment Dyeing

 $\rightarrow$ 

#### **Environmental concerns:**

- Garment dyeing is done in washing machines, and requires high amounts of water, chemicals and energy, done at high temperatures.
- Old top-loading washing machines (pictured below, right) uses more water and energy.

#### **Sustainable Garment Dyeing Options**

- Front loading machines are more efficient.
- Tonello for example has a new machine called UP, specifically designed to reduce water usage and bring liquor ratio down for garment washing.
- Weblink here.

#### Washing and Finishing





#### **Printing**

Textile printing is the process of applying colour to fabric with patterns or designs.

There are many ways to print on fabric, some are done by machine and some by hand.

#### **Printing methods include:**

- Screen printing (
   <u>definition</u>)
- Sublimation printing (
   <u>definition</u>)
- Discharge printing ( <u>definition</u>) ( <u>Video</u>)
- Flock printing (@ <u>definition</u>)
- Foil printing ( definition )

#### Hazardous chemicals concerns during printing:

- Heavy Metals Extractable
- Phthalates
- APEOs
- Organotin Compounds
- Formaldehyde
- Chlorinated Solvents
- (
   Learn more here)

#### More sustainable printing

Using water-based printing systems (as opposed to solvent based) ( Learn more here)

#### **Environmental Concerns:**

While the amount of water used to wash printing screens or equipment might not be significant, the water must be treated. Most printing units will not require having their own wastewater treatment plant, but they should be able to prove how they handle the wastewater legally and properly.



Digital printing Image source: Kornit Digital

#### Washing and Finishing

#### **1. Introduction to Wet Processing** Introduction Pre-Treatment Colouring / Dyeing Garment Dyeing Washing and Finishing Printing Washing and Finishing Washing and finishing techniques can change how the garment looks, feels or hangs Finishes can also be used to impart value-added attributes such as softening, wrinkle resistant, anti-bacterial or flame-retardant finishes, or odor, water- and stain-repellent finishes. Hazardous chemicals concerns during washing and finishing • Alkyl phenols (AP) and Alkylphenol ethoxylates (APEO) • Formaldehyde • PFCs Brominated flame retardants More sustainable washing options Organotins • Potassium Permanganate • Jeanologia Ozone treatment ( Learn more here) mostly used for denim ( <u>Learn more here</u>) Health and Safety Concerns during finishing More sustainable finishing options Sandblasting in denim (Most brands banned since 2010). A sustainable alternative is to use laser treatments (see sustainable 'finishing' options). • Bionic finish from Rudolf Group (weblink) Potassium Permanganate (PP) spray is used for denim bleaching. PP is Sustainable alternatives are available (e.g. OrganIQ by CHT) Sustainability performance measurement tool Environmental concerns during washing • EIM tool (weblink) Vast amounts of water (and energy) is needed to complete washing processes. To address this, water efficient treatments can be used, and some machines can help achieve the same look and feels with less or no water at all. See 'More sustainable washing options'.

 $\leftarrow \rightarrow$ 



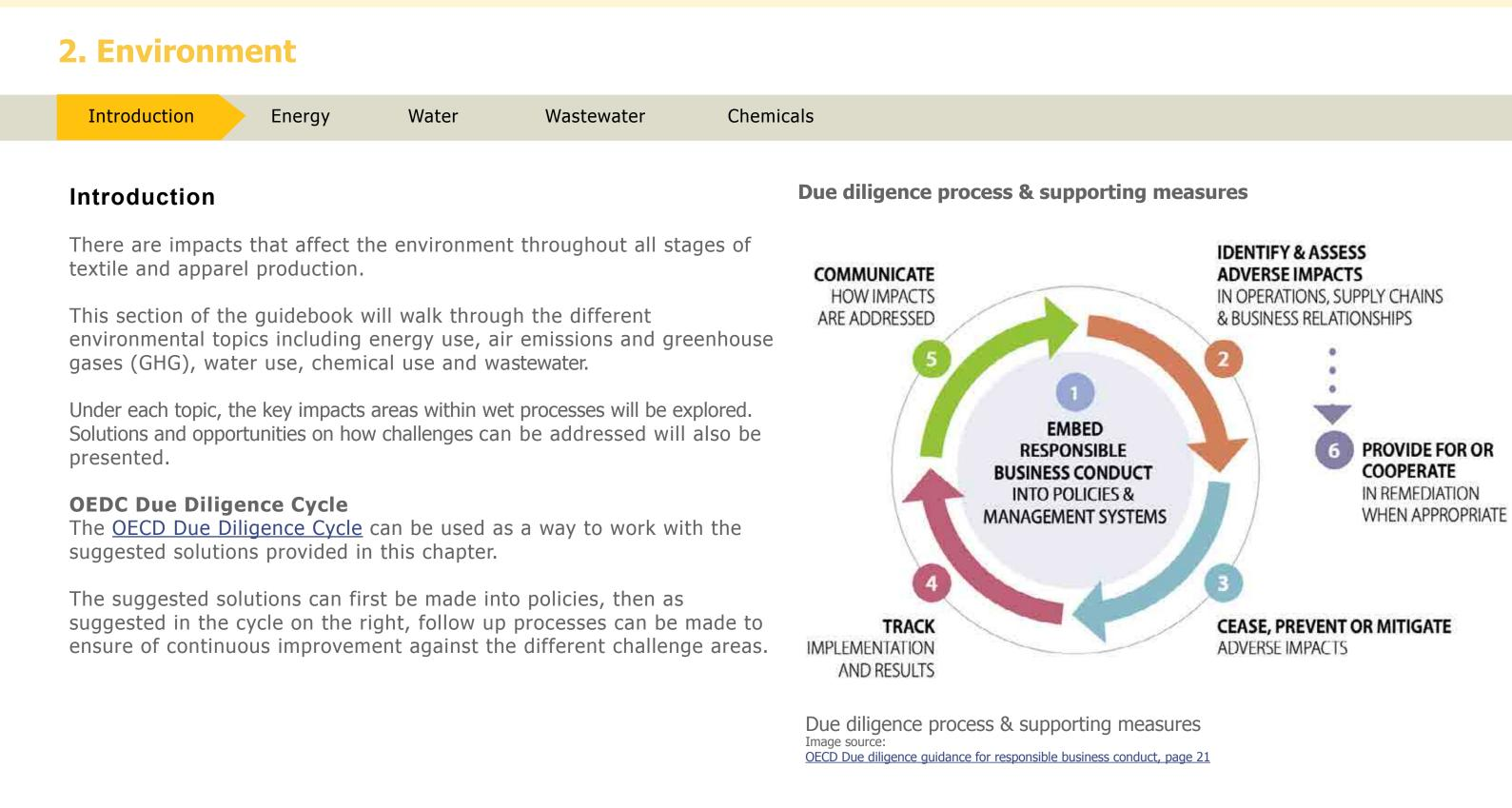
• Jeanologia E-Flow – mostly used for denim ( <u>Learn more here</u>)

• Finishing chemicals from Beyond surface technologies (weblink) • Laser treatments – mostly used for denim ( <u>Learn more here</u>)

# **End of the Chapter:** Introduction to Wet Processing

 $\left( \begin{array}{c} 0 \end{array} \right)$ 





 $\leftarrow \rightarrow$ 



 $\leftarrow \rightarrow$ 

Introduction	Energy	Water	Wastewater	Chemicals	
Energy Sub-menu	Introductio The issue: Although the			ot considered an energy	What are the ca Watch video: 💽
Introduction to energy use	<u>the world's Gr</u>	oss Domestic	a very large indus Product (GDP).	try, making up <u>2 percent o</u>	f
	Use of fossil	fuels			and Alberta State
Solutions to climate change	through the u part of a garn machinery to goods to retai	se of fossil function of fossil function of the second sec	els ( lifecycle: from cro nd finish fibres and even running in-ho	y amount of energy, mostly <u>here</u> ) are used during eve eating fibres; to running d fabric; to transporting ome washing and drying total footprint is significant	ery ICL
	This footprint	results in a v	ast amount of gree	en house gas (GHG) being	Impact of making

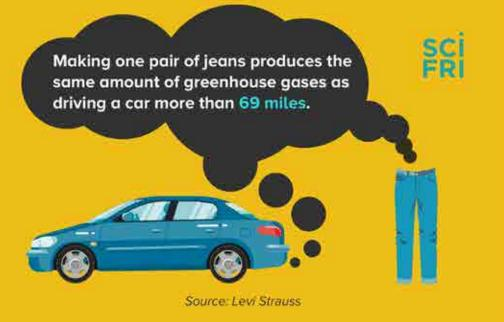
released into the atmosphere and ultimately contributing to climate change.

#### **Contribution to climate change**

Climate change, also called global warming, refers to the rise in average surface temperatures on Earth. Scientific consensus maintains that climate change is due primarily to the human use of fossil fuels, which releases carbon dioxide and other greenhouse gases into the air. The gases trap heat within the atmosphere, which can have a range of effects on ecosystems, including rising sea levels, severe weather events, and droughts that render landscapes more susceptible to wildfires.

#### **Useful links:**

- What are fossil fuels?
- What are the negative impacts of fossil fuels?
- How does the world consume energy?



auses and effects of Climate Change? National Geographic, YouTube (3 mins)



g a pair of jeans

Image source: Levi Strauss, designed by Andrea Corona

 $\leftarrow \rightarrow$ 

Introduction	Energy	Water	Wastewater	Chemicals		
	Solutions t	to climate c	change		Examp	
Energy Sub-menu	Here are some key ways to reduce energy use and lower GHG emissions during wet processing:					
Introduction to energy use	1) Incentivise factories to use more efficient and economical machines Old machines might not be the most efficient in terms of overall resource use (energy, water and chemicals). Although there are bigger upfront costs, upgrades					
Solutions to climate change	can be offset quickly through economical savings particularly in energy use and causing less long-term loss both environmentally and economically.					
		er chemicals		and halp reduce the need of much	Potent	
				can help reduce the need as much nder '	Pol	
	the chemical	chapter.				

# 3) Avoid non-renewable energy and incentivise factories to use renewable energy instead

Encourage factories to employ renewable energy where possible such as using solar power.

#### 4) Encourage factories to look into overall energy usage

Encourage factories to work with energy consultants to identify opportunities where savings can be made. These areas can include improvement opportunities in motor systems, fan systems, lighting systems and steam systems. There are solutions for all budget ranges. Vast amounts of money can be saved quickly with proper implementation of energy efficiency solutions. Read a related article here.

#### 5) Specific insights:

For specific insights and sustainable solutions on specific wet processes, please refer to chapter 1 on <u>Plantroduction to wet processing</u>. There is a section that presents sustainable solutions per process.



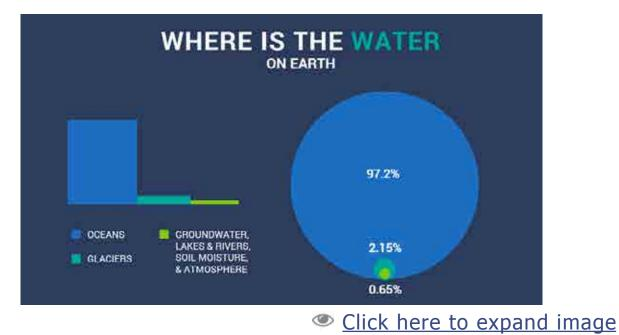
#### mple of better chemical product

#### Responsible by CHT



#### For more information, visit <u>CHT.</u>

2. LIIVI	Unitent							
Introduct	ion Energy	Water	Wastewater	Chemicals				
Water Sub-menu	Introduct	Introduction to fresh water use						
	Fresh Water	Fresh Water is a scarce resource. While nearly 70 percent of						
Introduction water use	The rest is s	the world is covered by water, only 2.5 percent of it is fresh. The rest is saline and ocean-based. Even then, just 1 percent of our freshwater is easily accessible, with much of it trapped in						
	glaciers.				The volume of water co large with nearly 79 billi			
Solutions to water issue	This preciou	This precious 1 percent is needed to keep us alive; to drink, cook, bath, clean, irrigate crops and feed livestock, in addition to keeping all other livelihoods thriving on this planet.						
	distributed	The other challenge with fresh water, is that it is not evenly distributed to all citizens across our planet. With climate change, the situation is intensified where droughts are longer, and water						



Thus, as water scarcity becomes more extreme, cotton-growing nations and the fashion industry may face the dilemma of choosing between cotton production and securing clean drinking water.

As an industry that uses and pollutes water, it is important to look into ways to reduce, or even reverse negative environmental impacts.

Image source: Earth How

scarcity is becoming more severe.

 $\leftarrow \rightarrow$ 

7

Environment



ashion industry, a lot of fresh water is needed to ece of garment. During a garment product's lifecreate the fibres; dye the fabric; wash the garment; y the end consumer.

ion sumed by the fashion industry today is already ion cubic meters—enough to fill nearly 32 million pools.

(GFA) and Boston Consulting Group anticipate that by 50% by 2030, which is critical, because some of ing countries such as China and India are located y suffering from high or medium to high levels of <u>e of the fashion industry, 2017</u>).

Introduction Energy Water Wastewater

Chemicals

#### Water Sub-menu

#### Solutions to water issues

Here are some key ways to reduce water usage during wet processing:

Introduction to water use

Solutions to water issues



#### **1)** Measure water

By Measuring and monitoring water consumption, factories can become more conscious about water use and set targets to lower water intake.

#### 2) Use better chemicals

To combat water scarcity as well as water pollution, there are better chemical product options for dyeing and finishing materials Many chemical companies offer products with solutions such as water and energy saving.

#### 3) Treat Wastewater

Industrial facilities must make sure all wastewater is treated properly, whether is it done on-site, or off-site. See 'Wastewater' for more information. When using internal wastewater treatment plants, facilities must routinely examine whether the treatment plant is functioning properly and test the wastewater to ensure all requirements are continuously met.

#### 4) Use water efficient wet-processing methods

There are many ways the use of water can be reduced during wet processes; from using front loading washing machines, to opting for cold-pad-batch dyeing methods, to using waterless dyeing machines that utilizes supercritical CO2 instead of water to dye fabric (example – <u>DyeCoo</u>). For specific insights and sustainable solutions on specific wet processes, please refer to chapter 1 on 'Introduction to wet processing'. There is a section that presents sustainable solutions per process.

 $\rightarrow$ 



Introduction	Energy	Water	Wastewater		Chemicals	
Wastewater Sub-menu	Introduction The issue: Clean freshw	WATCH: RiverBlue is documentary ( water pollution caused by the of rivers, its effect on human sustainable future.				
Introduction to wastewater	handled prop scarce if the					
Solutions to wastewater issues	Wastewate When untreat waterways, a pollution and • Eutrophicat nutrients. lakes as it • @ Persiste					
	industry. T treated an	hese types of o	y in the environ	ficul	by the textile t to be completely and builds up in	

Since wastewater produced during the manufacturing process is often discharged directly back into rivers and waterways, the quality of treated wastewater should comply with discharge regulations to avoid polluting the environment and causing irreparable damage.

However, this is often not the case. Unfortunately, these chemicals are often still present in wastewater, even in trace levels, when they are discharged into the environment, which has been proven to cause lasting damage.



Eutrophication Image source: <u>The new ecologist</u>

 $\leftarrow \rightarrow$ 

(**ID** <u>trailer here</u>), on a journey that uncovers the fashion industry. It examines the destruction manity, and the solutions that inspire hope for a





Image source: River Blue

Solidaridad  $\leftarrow$  –



#### Energy Sub-menu

 $\leftarrow \rightarrow$ 

### Solutions to wastewater discharge issues

Here are some key ways to address wastewater issues usage during wet processing:

Introduction to water use

Solutions to wastewater issues



#### 1) Treat Wastewater

The textile industry uses various substances, ranging from solvents to resins and from caustic soda to bleach. Many used substances are harmful if released directly back into open bodies of water without treatment. Industrial facilities must make sure all wastewater is treated properly, whether is it done on-site, or off-site. When using internal Wastewater treatment plants (WWTPs), facilities must routinely examine whether the WWTP is functioning properly and test the wastewater to ensure all requirements are continuously met.

# Ø ZDHC

#### 2) Follow the ZDHC wastewater guideline

The purpose of the <u>ZDHC Wastewater Guidelines</u> is to set a unified expectation across the textile and footwear industries for wastewater discharge quality, which goes beyond regulatory conformance. The guideline covers not only conventional wastewater parameters, but also for hazardous chemicals.

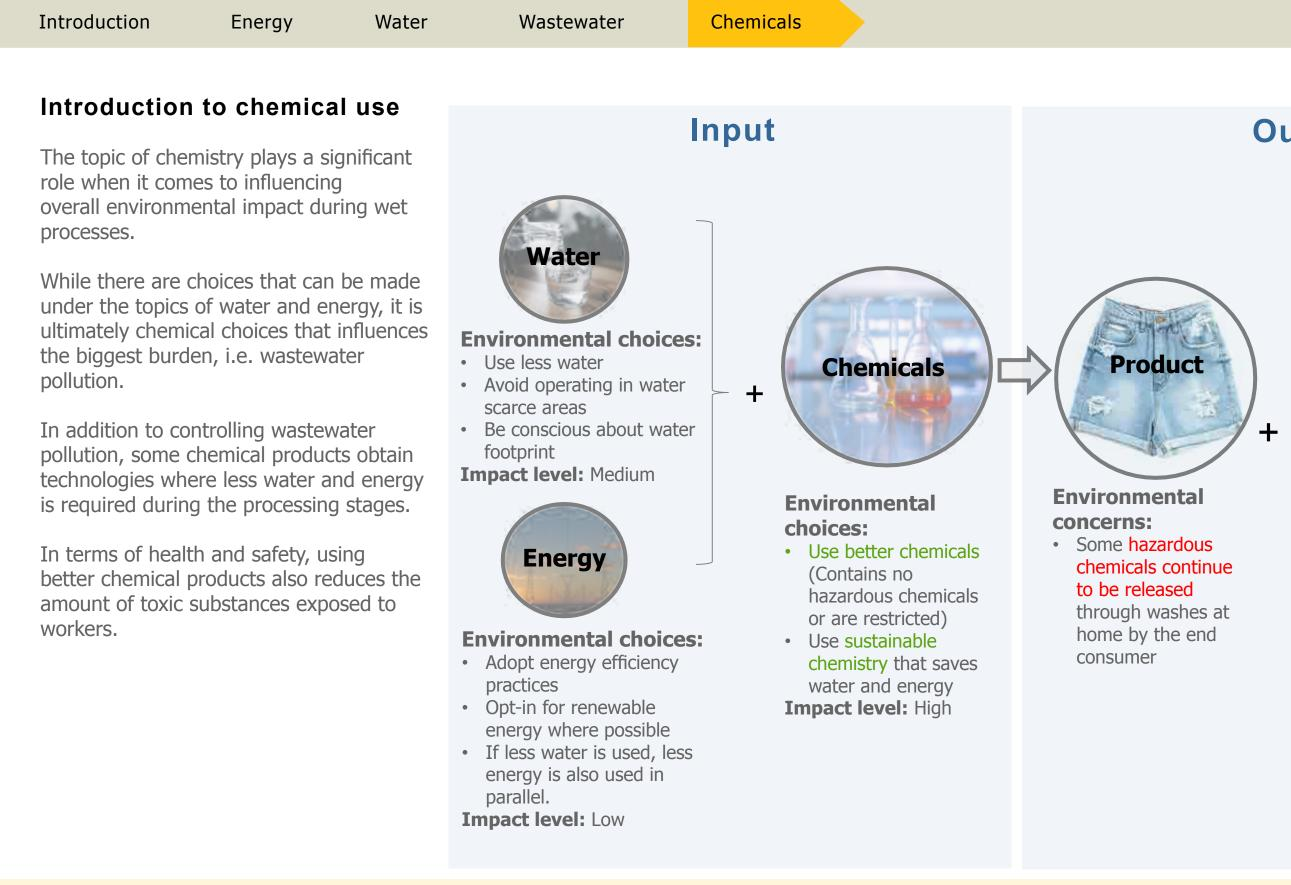


#### 3) Use better chemistry

To combat wastewater issues, there are chemical products that do not contain or meet restricted requirements so that hazardous chemicals do not end up in the wastewater in the first place. When factories select chemicals to be used, they should look for products that meet international standards or requirements such as GOTS, ZDHC MRSL, OEKO-TEX Eco-Passport and bluesign. As a brand/retailer, these requirements can be requested, and the factory should communicate them directly to their chemical suppliers. Learn about setting up a <sup>(O)</sup> purchasing policy here.

# 4) S

#### 4) Specific insights



 $\leftarrow \rightarrow$ 

## Output

#### **Environmental concerns:**

 Pollution load based on chemical choices

Wastewater

- Depletion of fresh water
- Some hazardous / restricted chemicals cannot be treated through wastewater treatment



#### **Environmental concerns:**

- GHG emission are caused by most types of general activity. It is not usually pinpointed as a wet processing specific issue.
- Depletion of non-renewable resources

# **End of the Chapter:** Environment

 $\left( O \right)$ 

0



Background

 $\leftarrow \rightarrow$ 

**Key Industry Initiatives** 

**Chemical Management System** 

Sustainable Chemical Solutions

#### How Chemical Management came into the spotlight

While companies have long worked on chemical management and implementing their own Restricted Substances List (RSL), the topic shot to prominence as a key environmental sustainability concern in 2011.

That year, Greenpeace, an environmental NGO, launched a campaign called 'Detox', which targeted International brands and retailers of the fashion and sportswear industry to eliminate the use and discharge of hazardous chemicals from their supply chain.

At the same time, the EU REACH (Registration, Evaluation, Authorisation and Restriction of Chemicals) EC 1907/2006 regulation began gaining momentum and recognition, placing the overall topic of chemistry in the spotlight.

In 2015, the ZDHC Manufacturing Restricted Substances (MRSL) was also launched – which became the industry's most adopted and recognised MRSL. The launch of this MRSL helped shift brand and retailer chemical strategy from being product focused (using an RSL) to material/ production focused (using MRSL). <a> Learn the difference between RSL and MRSL here.</a>

#### What are Hazardous chemicals?

Hazardous chemicals mean all those that show intrinsically hazardous properties: Persistent, bioaccumulative and toxic (PBT); Carcinogenic, mutagenic and toxic for reproduction (CMR); Endocrine disruptors (ED)/ Hormone disruptive, or other properties of equivalent concern.

While <u>11 priority chemicals</u> were identified for elimination, Greenpeace highlighted the urgency for elimination of APEOs (which includes NPEs and NPs) which are hormone disruptive (see graphic on the right) and PFCs because they are not known to break down in the environment and they move through soil to drinking water. This is why many scientists refer them as "forever chemicals".

#### **Detox commitment**

The campaign attracted a lot of international attention and various brands and retailers quickly commitment to 'Detox' see a summary of the commitment here.

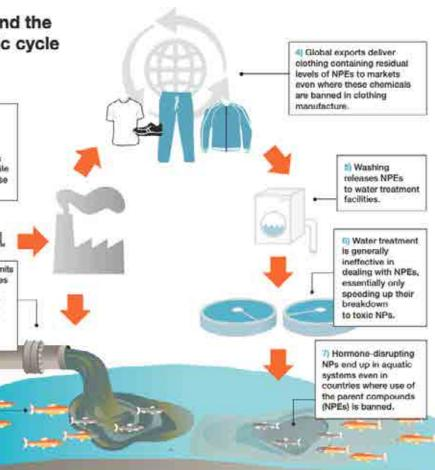
#### Clothing and the global toxic cycle

1) Formulations containing nonylphenol ethoxylates (NPEs) and other chemicals are delivered to textile manufacturers for use as surfactants.



Tax regulation permi wastewater discharges of NPEs which break down into persistent, bioaccumulative and hormone-disrupting nonyiphenols (NPs) in rivers.

3 NPs accumulate in sediments and can build up in the food chain, such as in fish,



#### Hormone disruptive chemicals: <u>click here to expand</u> Image source: Greenpeace, Dirty laundry report 2

Background

Key Industry Initiatives

Chemical Management System

Sustainable Chemical Solutions

#### How Chemical Management came into the spotlight

**Industry Initiatives** 

Since brands started committing to the Greenpeace Detox campaign, industry groups started forming to gather resources and ideas on how to collectively eliminate hazardous chemicals.

#### ZDHC

First, the Zero Discharge of Hazardous Chemicals group was formed.

The six founding signatory brands (Adidas Group, C&A, H&M, Li-Ning, Nike Inc. and Puma SE) worked together to develop the ZDHC 'Roadmap to Zero', which outlined activities to reach the ambitious goals.

The ZDHC group expanded to new members which include more brands, retailers, suppliers/ manufacturers, chemical companies, industry partners and more.

Since its inception, ZDHC has developed multiple tools and guidelines to advance towards the phase out of hazardous substances. These tools include:

1. ZDHC MRSL(<u>link</u>)

2. ZDHC Wastewater Guidelines (link)

3. ZDHC Gateway (link)

View a summary of all the ZDHC tools here.

#### **Companies committed to eliminating hazardous chemicals:**

Today, there are many brands, retailers, manufacturers, chemical suppliers and industry partners that are committed towards the elimination of hazardous chemicals.

While some of them have committed to the original detox commitment, some of them are only committed to the ZDHC roadmap, or the <u>Partnership for Sustainable Textiles</u> (who is <u>collaborating with ZDHC and SAC</u>), or they are simply working on chemical management without public commitments.



 $\leftarrow \rightarrow$ 

Link to Partnership for Sustainable Textiles here

Solidaridad  $\leftarrow$ 

Background

 $\leftarrow \rightarrow$ 

**Key Industry Initiatives** 

**Chemical Management System** 

Sustainable Chemical Solutions

#### Introduction to Chemical Management System


The system of managing chemicals in a factory to ensure consumer safety, worker health and safety and minimal environmental impact is called as Chemical Management System (CMS).

#### **Key pillars of a Chemical Management System**

- Defining clear chemical requirements through I MRSL and RSL
- A compressive @ chemical Inventory (shows what chemicals are used onsite)
- A system to manage <sup>(Material Safety Data Sheets</sup> (contains all information needed to use and handle a chemical product)
- A @ purchasing and approval process for sourcing new chemicals
- Proper Storage and Handling ( see Health and Safety chapter)
- Proper wastewater and waste disposal ( Rev see Wastewater chapter here)

#### **Tips:**

- Check at the facility if all chemicals from all departments are covered in the scope of the CMS, for example: spot cleaning, washing, printing, maintenance, ETP
- Learn more on Chemical Management Systems Framework on the ZDHC website www.roadmaptozero. <u>com</u>



#### **Ensuring of Continuous improvement**

To manage the chemicals holistically, a management system flow can be adapted. A typical management system follows an adaptation of the 'plan, do, check, act' flow.

The OECD due diligence guideline also follows this similar flow.

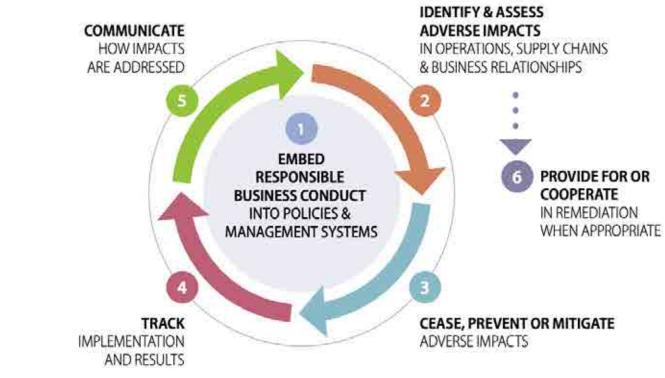


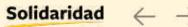
Image source: OECD Due diligence guidance for responsible business conduct, page 21

#### **Outcomes of CMS**

- achieve the below objectives:
- Improved compliance to environmental regulations •
- Meet brand expectations for restricted chemicals usage
- Secure worker safety
- Increased profitability through optimal use of chemicals
- •

• Having your facility Implementing a Chemical Management System will help to

Better management and controls over dangers associated with chemical usage



Background

**Key Industry Initiatives** 

**Chemical Management System** 

Sustainable Chemical Solutions

#### **Solutions to Chemical Issues**

Here are some key ways to address chemical issues during wet processing:



1. Outline clear chemical requirements

#### **RSL/ MRSL:**

Today, most brands have their own Restricted Substance List (RSL) and some have their own, or have adopted an industry Manufacturing Restricted Substance List (MRSL) ( What is the difference?). These documents outline the acceptable limits of restricted substances in chemical formulations identified in the finished product (RSL) and in the chemicals used during the manufacturing processes (MRSL).

- Industry RSLs include ones from: AAFA and AFIRM
- Industry MRSLs include the ZDHC MRSL.

The Dutch Trade Association MODINT can help purchasing companies develop custom made RSL/MRSL based on the products and markets of the company. MODINT can also support the work on implementation of RSL/MRSL in the supply chain and setting up a management system to control product and process.

#### **International Industry Standards**

Many chemical products today meet international standards and guidelines such as GOTS, Bluesign, Oeko-tex, ZDHC MRSL. These chemical standards cover rigorous MRSL requirements. When factories use chemical products that meet or are approved by those standards, they can be deemed more sustainable.



#### First, Substitute non-compliant chemistry

An important part of the CMS is based on substitution of hazardous chemicals. When hazardous chemicals (or restricted substances) are identified, it is crucial for the chemical compliance manager to discuss the matter with the chemical supplier and find an alternative for substitution.

#### **Use Preferred chemistry**

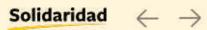
Many chemical products available in the market today meet rigorous MRSL requirements and standards. Key international standards and guidelines include GOTS, Bluesign, Oeko-tex, ZDHC MRSL. When factories use chemical products that meet or are approved by those standards, they can be deemed more sustainable. Examples of chemical suppliers who offer wide ranges of *preferred chemistry here*.

#### **Choose Sustainable chemistry**

On top of preferred chemistry, some chemical suppliers offer products that have energy and water saving benefits, thus deeming them 'Sustainable chemistry'. Here are some examples of sustainable chemistry below:

- Huntsman Avitera
- Ovstar Cadira
- Contract Research Provide Automatic Providence Pro
- <u>CHT C2C certified products</u>
- <u>Archroma Advanced Denim Technology</u>
- Garmon colorants
- <a>Soko Chemicals for Denim and Garment Dye</a>
- Novozymes





# **End of the Chapter:** Chemical Management

0



Introduction

 $\leftarrow \rightarrow$ 

Storage and Handling

PPE

Responsibility

#### Introduction

Health and Safety is an imported topic to assure that safe working conditions for the workers are met and to prevent that harmful chemicals can leak into the environment.

Good management of chemicals starts before the chemicals arrive at the facility. Facility should correctly plan projects to minimize the amounts of chemicals used.

#### **Storage and Handling**

For the storage and handling of the chemicals it is important that the design & construction of the chemical warehouse should take into account possible scenarios if any leaking arises.

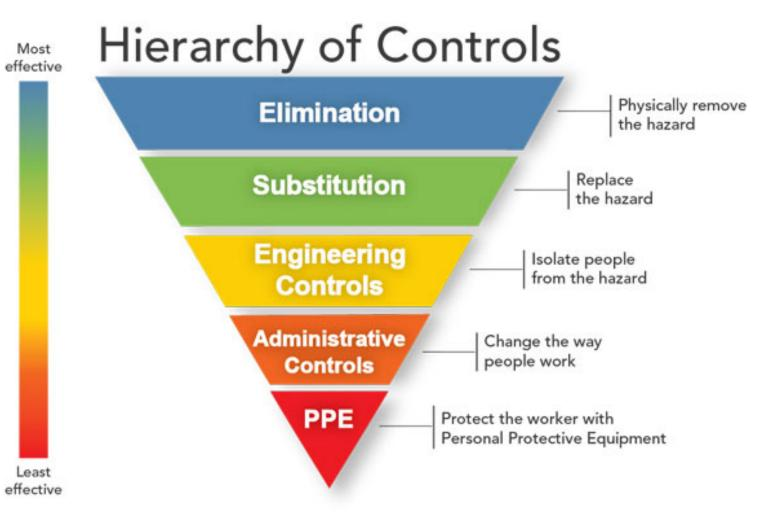
#### PPE

PPE which is the abbreviation of Personal Protective Equipment. On the right is a diagram of the different controls that can take place before resorting to using PPE. By following this hierarchy, safer systems can be substantially reduced. While PPE is hugely important, it is more sustainable to address the fundamental issues first. For example, if solvent-based glues were to be replaced by waterbased glues, workers will no longer need to wear masks to protect them from harmful VOCs.

PPE must always be in accordance with PPE information mentioned in the Material Safety Data Sheet of the chemicals.

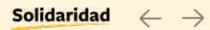
#### Responsibility

In the facility there should always be a person within the chemical management team that is responsible for ordering and providing the adequate PPE for every chemical. The facility must have a person that should follow up several times a day if the PPE is correctly used by the workers.





Hierarchy of controls Image source: CDC



Introduction

Storage and Handling

PPE

Responsibility

#### **Storage and Handling**

In the wet processing facility different storage areas for chemicals can be identified.

- The first area is where the chemicals are stored after being delivered to the facility. Here, the chemical data verification will take place (
   <u>see images here</u>).
- The second is the area that is used for distributing the chemicals that will be used in the process ( see images here).

#### Storage compatibility

Chemicals must be separated by compatible groups in a specialized storage areas without direct contact with the ground ( see compatibility chart here).

In the storage area there must obvious signage that displays the risk of the chemicals and the PPE that is needed to be used ( see signage examples here).

#### **Storing hazardous chemicals**

Hazardous chemicals in the first storage area must be stored of the floor in racks or on pallets. In the second storage area, they should be in secondary containers (see images here) to prevent spillage. It is important that chemicals are not exposed to direct sunlight.

#### **Other safety notes**

Always check that correct fire extinguishing equipment for handling of spills and leaks from containers are available ( see examples here).

#### Tips:

- When visiting a wet processing facility it is always important to look at house cleanliness.
- Factories may use a traffic light system to indicate products of danger.
- When working with chemicals the workers should be well protected and it should be clearly indicated which protection workers need to wear
- Click here for a check list of good practices.



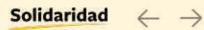


First chemical storage area



Secondary storage area





Introduction

Storage and Handling

PPE

Responsibility

#### PPE

 $\leftarrow \rightarrow$ 

PPE or Personal Protective Equipment is indispensable to protect workers who are working with hazardous chemicals.

#### **Different PPE**

Different chemicals require different PPE. Information on appropriate PPE can be found in the Material Safety Data Sheet that goes with the chemical ( See good vs. bad practice pictures here).

- Hearing safety: When working with devices that make noise above the OHSA permissible noise exposure levels workers should protect their ears against damage. (
   <u>see examples here</u>).
- Eye safety: When working with hazardous chemicals it is important to wear the correct protective glasses or goggles that will protect the workers against eye injury from splashing liquid chemicals.
- Face protection: When working with larger quantities of chemicals it can be needed to use full face protection such as face shield.
- Masks: Worker will need to wear face and nose mask to be protected against exposure to dust or airborne chemical particles and odours from solvent vapours.
- Skin protection: For protecting skin exposure to acids and other hazardous chemicals the worker must wear appropriate protective gloves.
- Clothing: Workers should wear if needed appropriate protective clothing to prevent skin exposure to chemicals. Examples are aprons, work suits and boots.

#### **Improper handling of chemicals:**

Various health and safety risks can arise when handling chemicals without PPE or appropriate PPE (
 Learn more here).





Introduction

Storage and Handling

PPE

Responsibility

#### Responsibility

One of the key elements of chemical management is the chemical management team. The responsibility for implementing a chemicals management program does not rest with an individual person but is a team effort where different departments work together. When visiting a wet processing facility this can be checked by doing interviews and checking the level of cooperation between the departments.

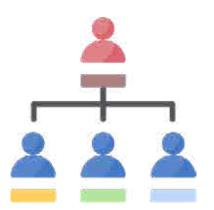
#### **Organisation and teams**

- Occupational Health & Safety (OHS) Manager to oversee the entire chemicals management system. Is in many cases also responsible for the PPE. Works together with the rest of the team to ensure compliance with the customers requirements. They provide on-site internal trainings to all the involved workers.
- Effluent Treatment Plant (ETP) Manager / Technician to provide insight and understanding of effluent impacts of chemical inputs
- Product Quality Manager to ensure that any chemical purchases/substitution meet not only product performance needs but also compliance of the requirements of the customer.
- Responsible for operations / production to ensure the correct application of chemicals (e.g. nature, quantity) for product production
- Purchasing Manager to ensure alignment of chemical purchases in accordance with any requirements such as, Legal requirements, GOTS, OEKO-TEX and ZDHC MRSL

#### Tips:

- risks and how to protect workers against these risks.
- provided? Are the trainings documented?
- chemicals?

 $\leftarrow \rightarrow$ 



• Overall: Always do a quick visual check on how the chemicals are stored and how the workers are protected against contact with hazardous chemicals. • Signage: Through the facility there should be clear visual signs that identify the

• Training: When discussing with the OHS manager, check if they have provided any internal training to all workers involved. What kind of trainings have they

• Proactivity: Allow the OHS manager explain how chemical management is organized, how is the team working together, and what do they do to eliminate restricted substances. Are they continuously looking for more sustainable

# End of the Chapter: Health and Safety

 $\left( O \right)$ 



Introduction	Questionnaire			
Factory Profile	1. Management System	2. Awareness and Knowledge	3. Chemical Compliance	4. Sustainab

### Introduction

This section is a guide on how to make a simple baseline assessment at a wet processing facility.

Please note that this is not an in-depth assessment, and technical knowledge is not necessary. The goal of this assessment is to guide a non-technical person on how to judge a facility's overall environmental and health and safety performance, as well as specifically their chemical compliance performance. Note this assessment does not cover social compliance.

An in-depth assessment should be performed by a technical auditor with wetprocessing knowledge. They are better able to judge in detail and provide tailored corrective actions that are specific to individual facilities.

### Where to start?

The questions outlined in the next pages can be adapted based on whether an on-site visit is possible. While it is preferred to do an on-site visit, a basic assessment still be made with the same questions, and where visual checks are needed, you may ask for photo evidence to be submitted instead.

### **Assessment flow:**

First, capture a profile of the type of facility they are, then the following key areas can be assessed:

- Management system
- Awareness and knowledge
- Chemical Compliance
- Sustainability Capabilities

An overall benchmark per facility can be drawn by scoring each section (1-5 stars), and an analysis can be made to help identify areas where facilities might need further support on. See the scorecard section at the end.



### ability Capabilities Score Card





Introduction	Questionnaire			
Factory Profile	1. Management System	2. Awareness and Knowledge	3. Chemical Compliance	4. Sustainal

### **Factory Profile**

**!! IMPORTANT - Save your answers:** You may save your answers by saving this file. Simply use 'file> save as'. Tip: Why is a factory profile important? A factory profile helps the assessor remember the type of facility that was assessed.

### **General Information**

Date: Name of washing/dyeing facility: Address:

Country:

### Sustainability / Compliance Manager

Is someone in the factory managing sustainability and compliance? (Covering Water, Energy, Waste, Chemicals, Health and Safety) Name: Email:

**Chemical / Wet processing Manager** Name:

Email:

**Factory Information** 

What is produced or processed at this factory? Apparel Knit-wear Woven Denim Home-textile Other (specify)

#### **Process types**

What types of p	processes are co	nducte
Cut and Sew	Embroidery	Printing
Finishing	Other (specify)	

What materials are produced or processed? Cotton Polyester Polyamide/Nylon Elastane Viscose/Rayon Wool Other (specify):

### Is the factory participating or fulfilling in any environmental initiatives or certifications?

SAC Higg FEM	ZDHC pr	ograms
bluesign	GOTS	
OEKO-TEX: 100	STeP	Made
ISO 14001	LEED	

Others: please specify

Notes:



#### ability Capabilities Score Card

ed at this factory? Dyeing Washing p

AMFORI BEPI GRS Eco-Passport in Green

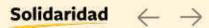
Solidaridad

	Introduction	Questionnaire				
	Factory Profile	1. Management System 2. Av	wareness and Knowledge	3. Chemical C	ompliance	4. Sustaina
I	S ub-menu htroduction to IS	1. Management System Why are management systems important? A management system (MS) is a set of policies, processes and procedures that can be used by organisations to ensure objectives can be achieved, fulfilled and constantly improved. Without these written structures and processes in place, objectives can be lost.			COMMUNICATE HOW IMPACTS ARE ADDRESSED	
	MS Questions Part 1	A management system also work continuous improvement, and ty Check and Act.	•			RE BUSIN
	MS Questions Part 2	The <u>OECD Due Diligence Guideline</u> , which adds an additional dimension of making a risk assessment. It also follows the same logic of having policies in place, implementation, checking and acting to				INTO
	low to review IS Questions	ensure continuous improvement Learn about how to make a mar			TRACK	
		to judge their answers in the ne			AND RESULTS	

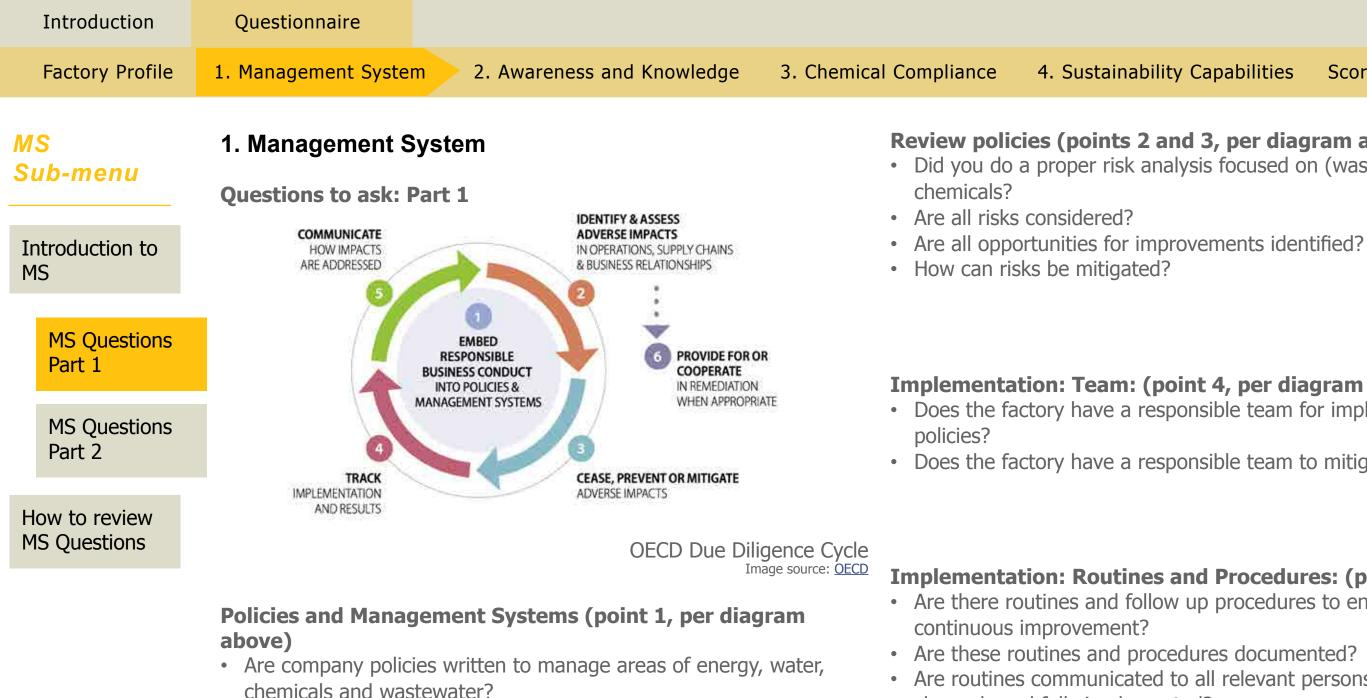
ability Capabilities Score Card

**IDENTIFY & ASSESS** ADVERSE IMPACTS IN OPERATIONS, SUPPLY CHAINS & BUSINESS RELATIONSHIPS . . EMBED **PROVIDE FOR OR** SPONSIBLE 6 COOPERATE **NESS CONDUCT** IN REMEDIATION O POLICIES & WHEN APPROPRIATE GEMENT SYSTEMS CEASE, PREVENT OR MITIGATE ADVERSE IMPACTS

> OECD Due Diligence Cycle Image source: OECD



 $\leftarrow \rightarrow$ 



• Are these policies integrated in the company's Code of Conduct (CoC)/ Responsible Business Conduct (RBC)?

#### 4. Sustainability Capabilities Score Card

### Review policies (points 2 and 3, per diagram above)

• Did you do a proper risk analysis focused on (waste) water, energy,

### Implementation: Team: (point 4, per diagram on the left)

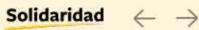
• Does the factory have a responsible team for implementing the written

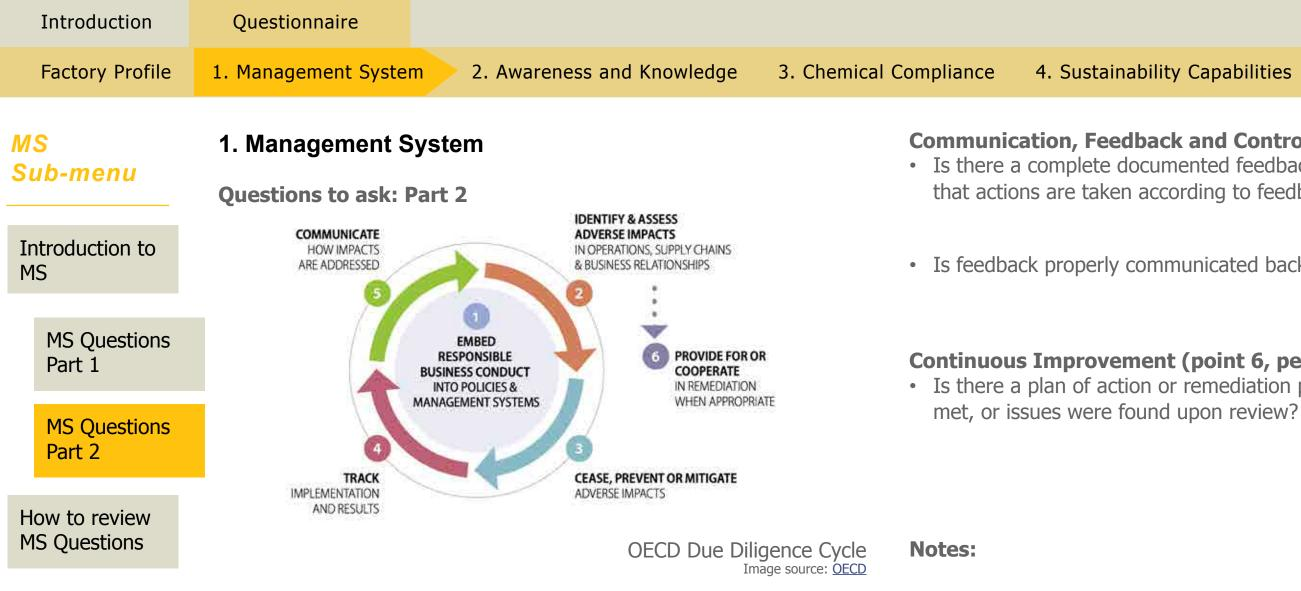
• Does the factory have a responsible team to mitigate the risks?

### **Implementation: Routines and Procedures: (point 4, per diagram)**

• Are there routines and follow up procedures to ensure compliance and

 Are routines communicated to all relevant persons through documented channels and fully implemented?





### **Implementation: Impact (point 4, per diagram above)**

- Are goals per year written? Are there any KPIs?
- Is progress documented?
- How do facilities ensure goals are met?

 $\leftarrow \rightarrow$ 

#### 4. Sustainability Capabilities Score Card

### **Communication, Feedback and Control (point 5, per diagram)**

• Is there a complete documented feedback mechanism and clear signs that actions are taken according to feedback?

• Is feedback properly communicated back to all relevant persons?

#### **Continuous Improvement (point 6, per diagram)**

• Is there a plan of action or remediation process in place if goals are not



Introduction	Questionnaire			
Factory Profile	1. Management System 2. Awareness and Knowledge 3. Chemica	l Compliance 4. Sustaina		
MS Sub-menu Introduction to MS	1. Management System How to review Management System answers? In general, you are looking for whether they have a general understanding of how all environmental areas are managed in terms of water, energy, wastewater and chemicals.	<ul> <li>Do they document the implemented? E.g. lig</li> <li>Chemical wise</li> <li>Do they have policies customer requirement you GOTS certificatio recommendations)</li> </ul>		
MS Questions Part 1 MS Questions Part 2	<ul> <li>While there are no 'textbook' answers for reviewing this section, here are some pointers on how to review their management systems across the above areas. What you are looking for are logical answers that meets your satisfaction. How the factory demonstrates (through showing you, or documentation) or replies (their attitude) to those questions can sometimes tell you a lot already on how they handle their environmental management systems.</li> <li>Do they ide hazardous or preferred?</li> <li>Do they know we have the factory demonstrates (through showing you, or documentation) or replies (their attitude) to those questions can sometimes tell you a lot already on how they handle their environmental management systems.</li> <li>Do they know we have they every person to come</li> </ul>			
How to review MS Questions	<ul> <li>POLICY:</li> <li>Do they measure or document water, energy and chemical use?</li> <li>Can they show you records? They should be able to show you records from recent years.</li> <li>Water source wise; <ul> <li>Can they show you that they are extracting water legally?</li> <li>If the factory is using a source other than from the municipality (tap water), then usually, a permit is needed to extract water from ground or river sources. Can they show you documentation? If not, can they explain why?</li> <li>Do they have goals to reduce the amount of water used? How? Do they document the changes?</li> <li>They might recycle water. Ask them how they use the recycled water.</li> </ul> </li> <li>Energy wise;</li> <li>do they have goals to reduce the amount of energy used? How?</li> </ul>	<ul> <li>energy use?</li> <li>Chemical and wastewate chemical inventory? Do t 'preferred' chemistry? Hat is tested positive in their in their chemical inventor recommendations).</li> <li><u>IMPLEMENT</u></li> <li>Do they review whether the are met? <ul> <li>If so, how often do the they check against the Zhwastewater through exterted</li> </ul> </li> </ul>		

### ability Capabilities Score Card

e changes? Can they show you what has been ghtbulbs, machine upgrades, etc.

s to ensure chemicals purchased meet their own or nts? (e.g. if chemical must meet GOTS – can they show ns?) (See chemical management chapter for specific

nical risks? Do they have goals to phase out high risk/ ? How do they know which chemicals are high risk vs. Ild be able to explain or even teach you how they do nanagement chapter for specific recommendations)

#### **RISK IDENTIFICATION**

of risks might arise in their facility, in all areas? opportunity assessment where they ask a technical assess where savings can be made in water use and

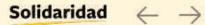
r wise, have they had a technical person review their hey know how much of the chemicals they use are we they done any correlation studies between what wastewater vs. what is used on-site (what they list ry) (See chemical management chapter for specific

#### **TATION, VERIFICATION AND REVIEW**

heir goals for water, energy, wastewater and chemicals

- hey review these areas?
- when asked?

y check whether their wastewater is good enough? Do DHC wastewater guideline? How often? Do they test the ernal parties like BV or SGS? Can they show you records?



Introduction	Questionnaire			
Factory Profile	1. Management System	2. Awareness and Knowledge	3. Chemical Compliance	4. Sustainal

### 2. Awareness and Knowledge

### Why awareness and knowledge should be assessed?

This section provides the assessor an indication of how aware the facility is already when it comes to industry initiatives and how much they are already taking part. By knowing some of the initiatives indicates a good start, and if they are already participating in some of the programmes, it means they should already have some sustainability capacity or capabilities in place.

### Is the factory aware of local legislation requirements?

If so, what are they and can they show you how they meet them? **Tip:** They might show you government issued certificates, to show they meet requirements per areas of water usage, energy usage/ emissions discharged, wastewater discharge.

### Have they tested their wastewater?

- Have they tested against local legal guidelines?
- Do they know what local legal guidelines are?
- Have they tested against ZDHC Wastewater guidelines?

Is the factory aware of industry initiatives, such as Greenpeace Detox, **ZDHC** requirements? Tips:

- through the requests of brands.

Have they been involved with SAC Higg/ have submitted a Higg self **Tip:** If they have done a Higg assessment, they should be able assessment? to show you their submission, along with their score.

- environmental assessments? If so, what was the outcome?
- For any type of assessments done, what are some of the examples of

Are they involved with any environmental programs with other brands? There are many other initiatives set up by brands or organisations. If they are involved already and can demonstrate implementation or progress, then they are already steps further ahead than many wet processing facilities.

 $\leftarrow \rightarrow$ 

ability Capabilities Score Card

• Many facilities are aware of some sort of chemical requirements by now,

• By requirements, most brands require chemicals to meet internationally recognized standards/ approvals such as GOTS, ZDHC MRSL, bluesign, and many others (see chemical management chapter for more details).

• If they have <u>not</u> done a Higg self assessment, have they done any other

improvement areas identified? Did they work on it? Are there records?



Introduction	Questionnaire			
Factory Profile	1. Management System	2. Awareness and Knowledge	3. Chemical Compliance	4. Sustainat

### 3. Chemical Compliance

### Why are chemical compliance questions asked?

Chemical compliance plays a large role in influencing overall environmental impact at wet processing facilities.



### **Visual Checks**

- Does storage seem appropriate, clean and organized?
- Are chemical products labelled?
- Are hazards and dangers clearly identifiable?
- Is Personal Protective Equipment (PPE) available and used by workers?

Tip: Provide the Health and Safety chapter for photos of good and bad practice:

Here for Storage and Handling Area for PPE



### **Documentation Checks/ Ouestions:**

### **Purchasing practices:**

- Does the factory have a purchasing policy and screening process, indicating which types of chemicals should or should not be purchased?
  - Does the factory have their own RSL or MRSL?
  - If they use an industry or brand RSL/MRSL, which ones do they use?
  - Are the requirements communicated and did the chemical supplier confirm that the requirements are met? (e.g. must meet ZDHC MRSL / are GOTS approved)

### **Chemical Inventory:**

- Tips:
  - auxiliaries (e.g. for fixation)

  - and auxiliaries
  - Other chemicals:
- How often do they update their chemical inventory? purchased.

 $\leftarrow \rightarrow$ 



• Does the factory collect chemical related documents such as Material Safety Data Sheets (MSDS), Technical Data Sheets (TDS) and Chemical Supplier declarations such as ZDHC MRSL approve, bluesign approved, GOTS approved, OEKO-TEX Eco passport approved, Greenscreen, etc? Does the factory spot-check chemicals to ensure MRSLs are met? • What is their protocol? Testing parties include BV, SGS and many others.

Does the factory have a complete chemical inventory?

• Dyeing facilities should have dyes, basic chemicals (e.g. salt) and • Printing facilities should have pigments and basic chemicals • Washing facilities should have washing chemicals (e.g. softeners)

• Chemicals used in the Wastewater Treatment Plant should be included (if they have an internal treatment plant) • Chemicals used for cleaning should also be included Tips: Chemical inventories should be updated when new chemicals are

Solidaridad

Introduction	Questionnaire			
Factory Profile	1. Management System	2. Awareness and Knowledge	3. Chemical Compliance	4. Sustainal

### 4. Sustainability Capabilities

### Why do we ask sustainability capability questions?

While chemical management plays a significant role in wet processing, areas of water, energy and wastewater should also be covered so that environmental impacts are tackled holistically. At a basic level, all resource use and discharge should be measured. At a more progressive level, the factories are expected to have longer term goals to reduce overall environmental impact.

### Water:

- Does the factory measure water?
- What types of water sources are used, and is every source measured?
  - If they use water other than from the municipality, e.g. ground or river water; is the extraction legal?
  - If limits of certain sources are capped, are they met?
- Does the factory have annual goals to reduce water consumption?
  - How?
- Does the factory recycle water?
  - What is recycled water used for?
  - If yes, what is the recycling rate?

### **Energy:**

- Does the factory measure energy consumption?
- What types of energy sources are used, and is every source of energy measured?
- Does the factory have annual goals to reduce energy consumption?
  - What are the goals?

- Does the factory have plans to invest in renewable energy?
  - What are the plans?

### Wastewater:

- Does the factory measure wastewater output?
- Does the factory have their own wastewater treatment plant? are met?
  - If no, do they treat wastewater off-site? treatment such as bills of off-site treatment)

Notes:

### Sustainable Processes

- Have they invested in sustainable processes?, e.g. chemical wise or machinery wise?
  - Can they explain?
- Do they have any goals to improve their sustainability performance?
  - Can they explain?

### **Sustainable Products**

- Does the factory produce any sustainable products for customers?
- GRS, etc.
- Are the products more sustainable based on; Using sustainable materials Using sustainable chemistry
  - Using sustainable wet processes (machinery wise)

 $\leftarrow \rightarrow$ 

ability Capabilities

#### Score Card

• If yes, do they test the wastewater to ensure legal/ ZDHC requirements

(Tip: ask for proof of

• Are any of the sustainable products certified? E.g. GOTS, OEKO-TEX 100,

Solidaridad

Introduction	Questionnaire			
Factory Profile	1. Management System	2. Awareness and Knowledge	3. Chemical Compliance	4. Sustainab

### **Overall scorecard**

 $\leftarrow \rightarrow$ 

This scorecard can be used to capture the overall impression of the facility based on observations made at the visit. These scores can then be compared and analysed, can be made on how to better support different groups of facilities towards sustainable wet processing improvements such as involving them in further training or more in-depth assessments.

**Note:** It might be difficult to do this scorecard right away especially if you are analysing facilities the first time. As a tip, it is good to write down some of your key observations from each visit across all areas first, then grade them once you have visited multiple facilities. That way, there is a better comparative view between the facilities.

0 1 2 3 4 5

Facility name: Score date:

**Instructions**: Score each section from 1 (low) to 5 (high)

**1. Management system:** <u>Tips: (\*) How to score this section?</u>

Comments:

**2. Awareness and Knowledge** <u>Tips: (\*) How to score this section?</u>

Comments:

**3. Chemical Compliance** Tips: <sup>(()</sup> How to score this section?

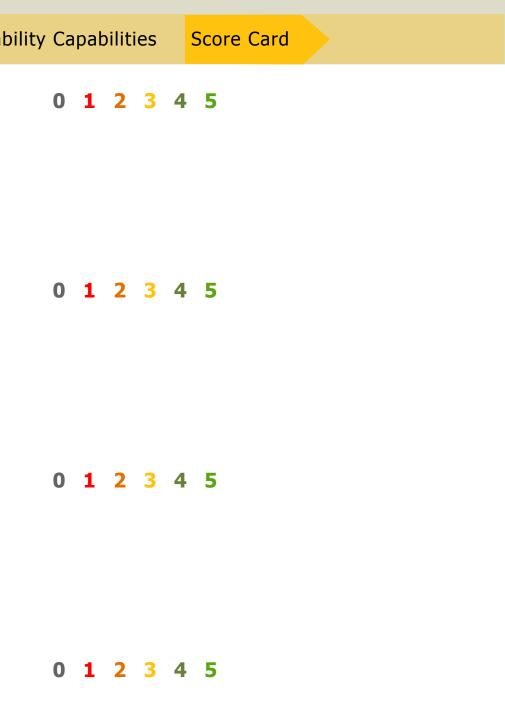
Comments:

**4. Sustainability Capabilities** <u>Tips: (\*) How to score this section?</u>

Comments:

**OVERALL SCORE** 

Comments:



Solidaridad  $\leftarrow 
ightarrow$ 

# **End of the Chapter:** Baseline Assessment

 $\left( \begin{array}{c} 0 \end{array} \right)$ 



Introduction Environmental Industry initiatives Facility-wise Tools, Certificates and Guidelines
--

Product-wise Tools, Certificates and Guidelines

Chemical Compliance Tools

### Introduction

 $\leftarrow \rightarrow$ 

This chapter will provide an overview view and short explanations covering:

### **1. Key Environmental Industry Initiatives**

Which key initiatives are there, covering different sustainability topics?

### 2. Environmental Facility Assessment/ Certification Tools and

**Guidelines** What kind of tools can wet-processing facilities use to measure performance?

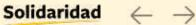
# **3. Environmental Product Certificates/ Certification Tools and Guidelines**

What kind of product-wise certificates can wet-processing facilities achieve?

### **4. Chemical Compliance Tools**

What kind of certificates are available to chemical products to indicate chemical compliance (by law or by industry preferred standards).





Introduction	Environmental Industry initiatives	Facility-wise Tools, Certificates and Guidelines
Product-wise Tools	s, Certificates and Guidelines Chem	ical Compliance Tools

### Introduction

From the UN's Fashion Industry Charter for Climate Action to Science Based Targets (SBTi), leading fashion businesses are making pledges and joining together for action in new ways and collaborating to tackle issues in newly identified areas. The number of potential initiatives that could be joined and certifications that could be attained can be overwhelming. Here are the key ones. Click on each one to learn more.

### 

Chemicals ● <u>ZDHC</u> 2 <u>Weblink</u>
● <u>Detox Campaign</u> 2 <u>Weblink</u>

Circular

Ellen MacArthur Foundation & Weblink

Nederland Circular 2050 2 Weblink

### **Manufacturing impacts**

- Apparel Impact Institute and Clean by Design 2 Weblink
- PaCT, BMI, Solidaridad Weblink for PaCT Weblink for BMI

### **Industry Platforms and Frameworks**

- Sustainable Apparel Coalition & Weblink
- Partnership for Sustainable Textiles & Weblink
- The Sustainable Trade Initiative (IDH) Weblink
- Global Fashion Agenda 2 Weblink
- Fashion for Good Or Weblink
- <u>AMFORI BEPI</u> *P* Weblink
- Dutch Agreement on Sustainable Garments and Textile & Weblink
  - OECD Due Diligence Guidance earrow Weblink

 $\leftarrow \rightarrow$ 



ean by Design & Weblink
Neblink for BMI

vorks <sup>9</sup> <u>Weblink</u> iles & Weblink (IDH) & Weblink ink

e Garments and Textile & <u>Weblink</u> e & <u>Weblink</u>



Introduction

 $\leftarrow \rightarrow$ 

**Environmental Industry initiatives** 

Facility-wise Tools, Certificates and Guidelines

Product-wise Tools, Certificates and Guidelines

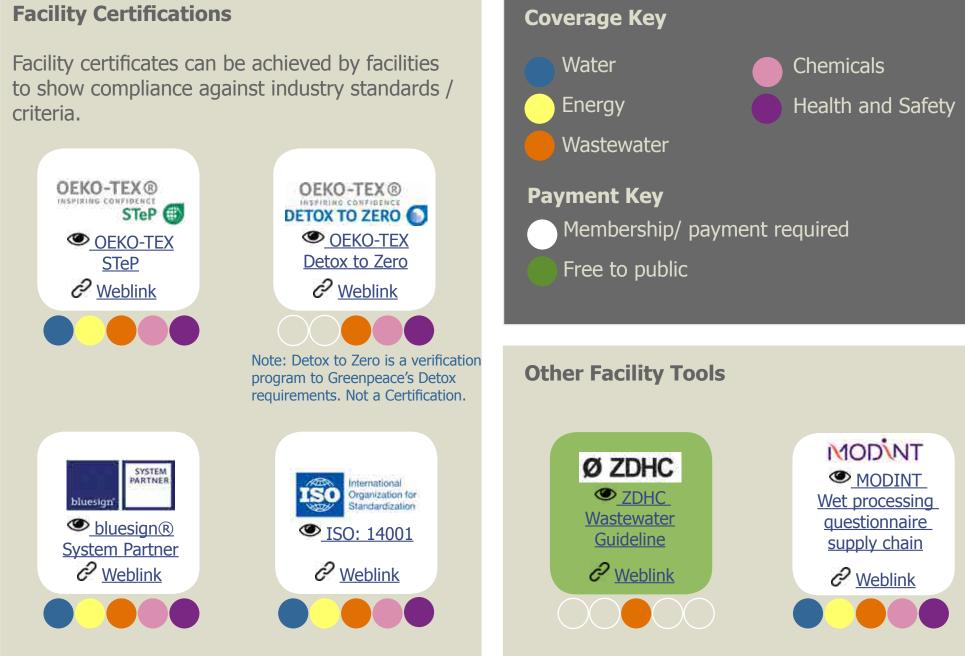
**Chemical Compliance Tools** 

### **Facility Wise Assessment Tools, Certifications and Guidelines**

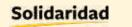
### **Facility Assessment Tools**

Facility assessment tools are the tools that facilities can use to measure and monitor performance.









 $\leftarrow \rightarrow$ 

Introduction

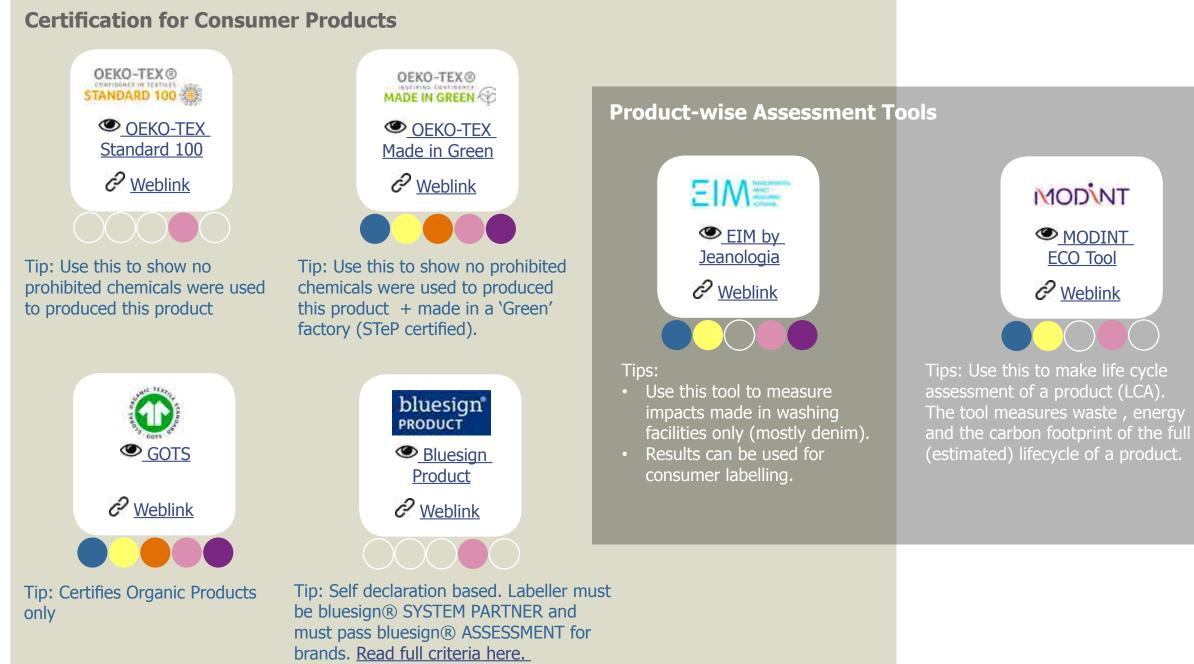
Environmental Industry initiatives

Facility-wise Tools, Certificates and Guidelines

Product-wise Tools, Certificates and Guidelines

**Chemical Compliance Tools** 

### **Product-wise** Environmental Tools, Certificates and Guidelines



 $\leftarrow \rightarrow$ 





Water

Energy



Chemicals



### **Payment Key**

Membership/ payment required

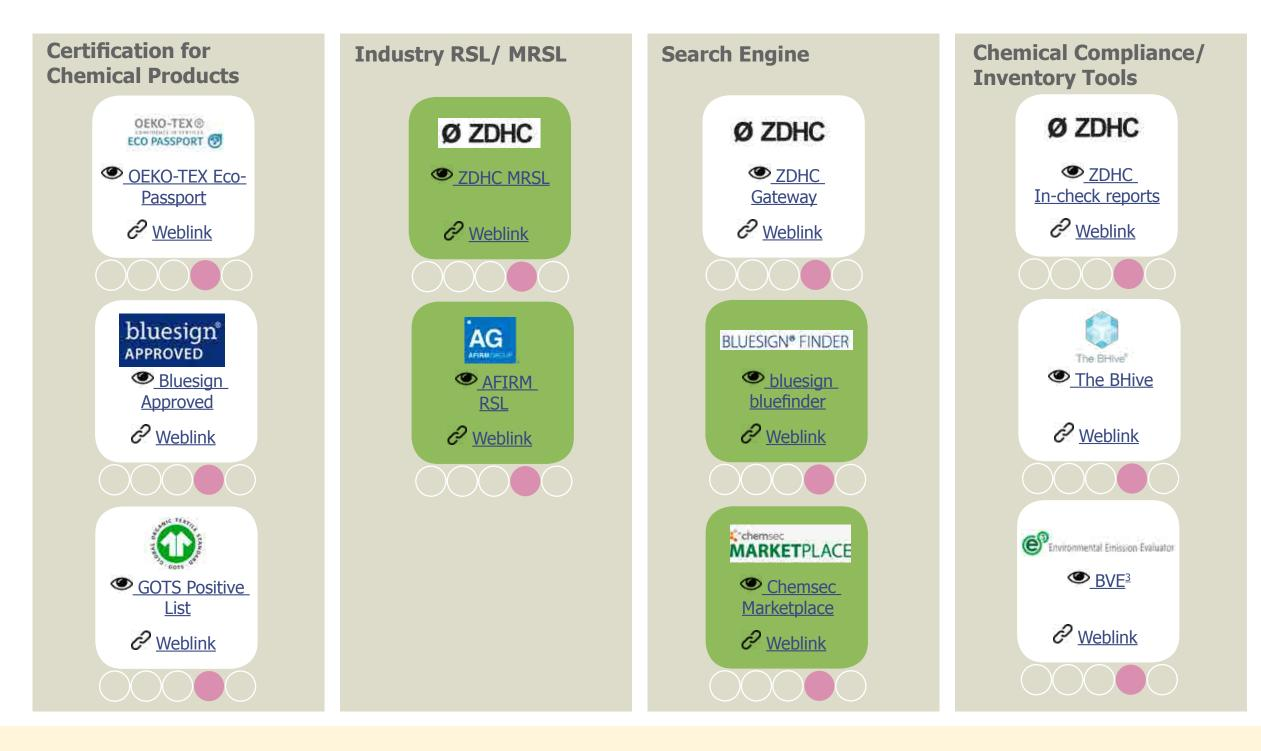




 Introduction
 Environmental Industry initiatives
 Facility-wise Tools, Certificates and Guidelines

 Product-wise Tools, Certificates and Guidelines
 Chemical Compliance Tools

### **Chemical Compliance Tools**



 $\leftarrow \rightarrow$ 





Solidaridad  $\leftarrow$   $\rightarrow$ 

# **End of the Chapter:** Key Industry Initatives, Tools, Certificates and Guidelines

 $\left( \begin{array}{c} 0 \end{array} \right)$ 

0

OV

### **7. Implementation Support Contacts**

### Solidaridad

**Solidaridad Network** www.solidaridadnetwork.org tamar.hoek@solidaridadnetwork.org

Solidaridad is an international civil society organization. We work with companies, manufacturers, mills, farmers and other players in the supply chain to make their production more sustainable.

Solidaridad designs and implements projects and programmes in the supply chain to improve the environmental and social performance of the cotton and textiles (i.e. wet processing and the Ready Made Garments) sectors. We can support you with different activities:

- Capacity building of the supply chain, in this specific case work with wet processing facilities towards reducing their environmental impact
- This always includes a baseline assessment and how-to follow-up on, with proper training, development and on-site support
- Developing and implementation of a (chemical) management system
- Looking at internal policies and procedures with regards to environmental issues in the supply chain, including training

### Solutions providers / Consulting:

The following solution providers cover a range of services including: • Capacity building of the supply chain Baseline assessment and how-to follow-up on Developing and implementation of a chemical management system

- Adoption of Safer chemistry
- RSL and MRSL implementation



GoBlu International Limited

MODINT


MODINT

 $\leftarrow \rightarrow$ 



https://www.goblu.net

https://modint.nl



# **End of the Chapter: Implementation Support and Contacts**

0

0



### 8. Resources and References

Part 1

Part 2

### **Resources and References:**

### **Certifications:**

Global Organic Textile Standard (GOTS) **OEKO-TEX** 

- OEKO-TEX STeP
- Made in Green
- Standard 100
- Detox
- Eco-Passport

ISO 14001 Environmental Management bluesign

https://www.iso.org https://www.bluesign.com

https://www.global-standard.org

https://www.oeko-tex.com

### **Chemical suppliers:**

Architex Minerva Archroma **Bozzetto Group** CHT Colourtex Croda Cromogenia Units DyStar Eksoy **Everlight Chemicals** Hubei Color Root Garmon Chemicals Huntsman Jay Chemicals Jihua Group

https://www.achitexminerva.com https://www.archroma.com https://www.bozzetto-group.com https://www.cht.com https://colourtex.co.in https://www.croda.com https://www.cromogenia.com https://www.dystar.com https://www.eksoy.com https://en.ecic.com http://www.丽源科技.com https://www.garmonchemicals.com https://www.huntsman.com http://www.jaychemical.com http://www.jihuadyes.com

### **Chemical suppliers (continued):**

Lonsen Protex **Pulcra** Chemicals Soko Chemicals Tanatex Thor Transfar Trumpler Novozvmes

### **Circular:**

**Dutch Circular Textile Valley** Ellen Macarthur Foundation EU Green Deal NL Sector plan Circular 2050

**Environmental:** 

United Nations UNFCCC Science Based Targets (SBTI)

Innovative washing and dyeing technology: DyeCoo http://www.dyecoo.com https://www.tonello.com Tonello https://www.jeanologia.com Jeanologia

http://www.longsheng.com http://www.protex-international.com https://www.pulcra-chemicals.com https://www.sokochimica.com https://tanatexchemicals.com https://www.thor.com https://www.transfarchem.com https://www.trumpler.com https://www.novozvmes.com

https://www.dutchcirculartextile.org https://www.ellenmacarthurfoundation.org https://ec.europa.eu https://hollandcircularhotspot.nl

https://unfccc.int https://sciencebasedtargets.org

> Solidaridad  $\leftarrow \rightarrow$

### 8. Resources and References

#### Part 1

Part 2

### **Industry Platforms:**

The Dutch Agreement on sustainablegarments and textiles Partnership for Sustainable Textiles Sustainable Apparel Coalition Fashion for Good Global Fashion Agenda Amfori BEPI MODINT

### Manufacturing Impacts:

Apparel Impact Institute Clean by Design IDH the Sustainable Trade Initiative ITC Partnership for Cleaner Textile (PaCT) Better Mills Initiative (BMI) ZDHC https://www.imvoconvenanten.nl https://www.textilbuendnis.com https://apparelcoalition.org https://fashionforgood.com https://www.globalfashionagenda https://www.amfori.org https://modint.nl

https://apparelimpact.org https://www.nrdc.org https://www.idhsustainabletrade.com

https://www.textilepact.net https://www.solidaridadnetwork.org https://www.roadmaptozero.com

### Tools:

Environmental Facility Assessment:Sustainable Apparel Coalition(SAC) Higg FEMhttps://apparelcoalition.org/the-higg-index/

Washing Unit facility Assessment / Score:EIM by Jeanologiahttps://eim.jeanologia.com

**Industry RSL providers:** AAFA AFIRM

**Industry MRSL providers:** ZDHC

### Wastewater Guideline:

ZDHC Wastewater guidelines

Chemical Inventory & Data Management:ZDHC Gatewayhttps://www.roadmaptozero.comThe BHivehttps://www.thebhive.net/

### **Search for Safer Chemistry:**

bluesign bluefinder Chemsec Marketplace https://www.aafaglobal.org https://www.afirm-group.com

https://mrsl.roadmaptozero.com/

https://www.roadmaptozero.com

https://finder.bluesign.com/ https://marketplace.chemsec.org/

Solidaridad  $\leftarrow$   $\rightarrow$ 

### Attribution

 $\leftarrow \rightarrow$ 

**Ownership:** This work is owned by the Solidaridad Network. <u>www.solidaridadnetwork.org</u>

For more information, please contact Tamar Hoek tamar.hoek@solidaridadnetwork.org



Concept and Editing:

The guidebook is jointly written by <u>GoBlu International Limited</u> and <u>Fashion Production Solutions</u>.

**Creative:** The design of this guidebook was done by <u>GoBlu international Limited</u>.



A

Solidaridad  $\leftarrow$   $\rightarrow$ 

